MATH WITH PAPER: ORIGAMI DOG

1

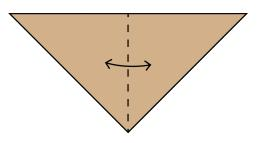
Origami is great for thinking about shapes and spatial relations!

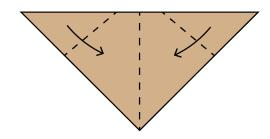
We've included some examples of things you can say to encourage your child's spatial thinking as you work together to make your origami dog!

"We have to bring the two CORNERS together so the EDGES touch."

2

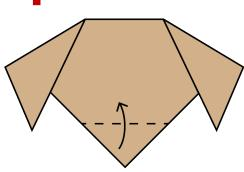






"Let's fold the TRIANGLE in HALF, to make a line down the MIDDLE." "We have to fold the TOP two CORNERS down to make the dog's ears."





"What SHAPE are the dog's ears and nose?

5

